2009 HIGHER SCHOOL CERTIFICATE EXAMINATION

Automotive

Section II (continued)

A	40	10	100	Č
Ouestion	19	(/	marks	۱
Outsuon	1/		manks	,

(a)	Why is it recommended that the earth lead be removed first and replaced last	1
	when disconnecting or connecting an automotive battery?	
	for sarty reasons, so you	
	don't get a shock so you	
	don't damage me battryt	
	cause it the proper way to do	fi

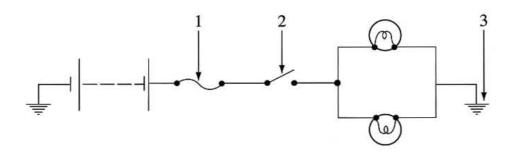
(b) What does CCA refer to in an automotive battery?

Lold Cranking Amps.

Question 19 continues on page 14

Question 19 (continued)

(c) This diagram shows some components in an electrical circuit.

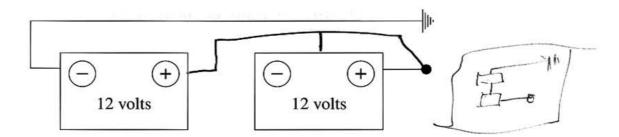


3

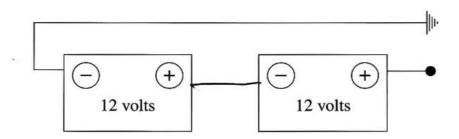
Complete the table naming and describing the function of each numbered component.

Component	Name	Function
1	fu8e	eseccisessive current.
2	switch	Turn on & off.
3	Earthel	connecting free the circuit

(d) In the diagram below, draw lines to show how to connect the terminals to increase battery output voltage to 24 volts.



(e) In the diagram below, draw lines to show how to connect the terminals to maintain battery output voltage at 12 volts.



End of Question 19